



Good Practice Guidance for Care Homes

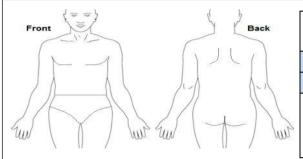
Transdermal Patch Application Record Chart

When using this chart, write 'see Transdermal Patch Application Record Chart' on main MAR.

DO NOT DOUBLE RECORD

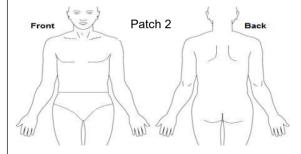
Persons Name:		Date of Birth:	
Room No:		Preparation:	
Indication:		Frequency of application:	
Chart produced by	date:	Chart checked by/date:	

Special Instruction: Record an "X" on the body map to evidence placement of patch. This should be on a cool clean, dry hairless area of the body. Where either a visiting child or in some cases the resident cannot reach.



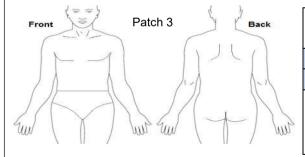
Always remove old patch before applying a new patch.
(Fold old patch in half (sticky sides together) and dispose of appropriately)

Patch:	Date:	Signed:		Date:	Signed:
Applied:			Daily check		
Daily check			of patch		
of patch			in place on:		
in place on:			Removed:		



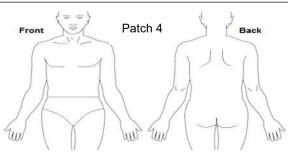
Always remove old patch before applying a new patch.
(Fold old patch in half (sticky sides together) and dispose of appropriately)

Patch:	Date:	Signed:		Date:	Signed:
Applied:			Daily check		
Daily check of patch			of patch in place on:		
in place on:			Removed:		



Always remove old patch before applying a new patch.
(Fold old patch in half (sticky sides together) and dispose of appropriately)

Patch:	Date:	Signed:		Date:	Signed:
Applied:			Daily check		
Daily check			of patch		
of patch			in place on:		
in place on:			Removed:		



Always remove old patch before applying a new patch.
(Fold old patch in half (sticky sides together) and dispose of appropriately)

Patch:	Date:	Signed:		Date:	Signed:
Applied:			Daily check		
Daily check	heck of patch	•			
of patch			in place on:		
in place on:			Removed:		

MOVP-019 – V4 - Good Practice - Transdermal Patch	Approved date: 07/11/2923	Review date: 07/11/2025
Application Record		
©NHS Commissioning Board. Developed by North of England	Status: Approved	